KEDAR SANT RAMASHARYA COLLEGE SARAIRANJAN DISTRICT – SAMASTIPUR, PIN – 848127, BIHAR

(An Affiliated Unit of Lalit Narayan Mithila University, Darbhanga) Website: - www.ksrcollege.in Email: - ksrcsarairanjan@gmail.com

ANNUAL QUALITY ASSURANCE REPORT (AQAR) 2016-2017 OF THE IQAC

SUBMITTED

THROUGH ONLINE



राष्ट्रीय मूल्यांकन एवं प्रत्यायन परिषद्

विश्वविद्यालय अनुदान आयोग का स्वायत्त संस्थान

NATIONAL ASSESSMENT AND ACCREDITATION COUNCIL

An Autonomous Institution of the University Grants Commission P. O. Box. No. 1075, Opp: NLSIU, Nagarbhavi, Bangalore - 560 072 India

1

The Annual Quality Assurance Report (AQAR) of the IQAC (July 1, 2016 To June 30, 2017)

All NAAC accredited institutions will submit an annual self-reviewed progress report to NAAC, through its IQAC. The report is to detail the tangible results achieved in key areas, specifically identified by the institutional IQAC at the beginning of the academic year. The AQAR will detail the results of the perspective plan worked out by the IQAC. (*Note: The AQAR period would be the Academic Year. For example, July 1, 2011 to June 30, 2015*)

Part - A

1.1 1.

1. Details of the Institution		
1.1 Name of the Institution	KEDAR SANT RAMASHARYA CO	LLEGE
1.2 Address Line 1	SARAIRANJANA	
I	SAMASTIPUR	
Address Line 2	SAWASTIFUN	
	SAMASTIPUR	
City/Town		
State	BIHAR	
Pin Code	848127	
Institution e-mail address	ksrcsarairanjan@gmail.com	
Contact Nos.	8002622825	
		1
Name of the Head of the Institution	n: DR. DURGA PRASAD CHOUDHARY	
Tel. No. with STD Code:	00070 207220	1
	06278 287228	
Mobile:	8002622825	
	L	

Name of the IQAC Co-ordinator:

DR ANIL KUMAR

Mobile:

9771292847

IQAC e-mail address:

ksrcsarairanjan@gmail.com

1.3 NAAC Track ID (For ex. MHCOGN 18879)

1.4 Website address:

www.ksrcollege.in

Web-link of the AQAR:

http://www.ksrcollege.in/files/aqar201617.docx

For ex. http://www.ladykeanecollege.edu.in/AQAR201617.doc

1.5 Accreditation Details

Sl. No. Cycle	Grade	CGPA	Year of	Validity	
SI. NO.	Sl. No. Cycle	Grade	COFA	Accreditation	Period
1	1 st Cycle	'В'	2.03	2015	2020
2	2 nd Cycle				
3	3 rd Cycle				
4	4 th Cycle				

1.6 Date of Establishment of IQAC:	DD/MM/YYYY	20/08/2012

1.7 AQAR for the year (for example 2010-11)

1.8 Details of the previous year's AQAR submitted to NAAC after the latest Assessment and accreditation by NAAC (*(for example AQAR 2010-11submitted to NAAC on 12-10-2011)*

I. AQAR2015-16

1.9 Institutional Status		
University	State 🗸 Central Deemed 🗌 Private	
Affiliated College	Yes 🗸 No	
Constituent College	Yes 🗌 🗸 No	
	Page	
	3	

2016-17

BRCOGN16608

Autonomous college of UGC Y	Zes	No 🗸		
Regulatory Agency approved Institut	tion	Yes	No 🗸	
(eg. AICTE, I	BCI, MCI, P	CI, NCI)		
Type of Institution Co-education	\checkmark	Men 🗌 V	Vomen	
Urban		Rural V	Fribal	
Financial Status Grant-in-aid	√ UGC 2	(f) 🗸	UGC 12B \checkmark]
Grant-in-aid +	Self Financ	eing To	otally Self-financing	
1.10 Type of Faculty/Programme				
Arts \checkmark Science \checkmark	Commerce	e 🔨 Law	PEI (Phys Edu	
TEI (Edu) Engineering	Heal	th Science	Management	
Others (Specify)				
1.11 Name of the Affiliating University1.12 Special status conferred by Central Autonomy by State/Central Govt. /	/ State Gove	leges) Da	lit Narayan Mithila Unive rbhanga C/CSIR/DST/DBT/ICMI	-
University with Potential for Excell	-	No	UGC-CPE	No
DST Star Scheme		No	UGC-CE	No
UGC-Special Assistance Programm	ie	No	DST-FIST	
UGC-Innovative PG programmes		No	Any other (Specify)	No
UGC-COP Programmes	No]		L

2. IQAC Composition and Activities

2.1 No. of Teachers	09
2.2 No. of Administrative/Technical staff	1
2.3 No. of students	1
2.4 No. of Management representatives	1
2.5 No. of Alumni	0
2.6 No. of any other stakeholder and	3
Community representatives	
2.7 No. of Employers/ Industrialists	0
2.8 No. of other External Experts	1
2.9 Total No. of members	16
2.10 No. of IQAC meetings held	3
2.11 No. of meetings with various stakeholders:	No. 3 Faculty 2
Non-Teaching Staff Students 1	Alumni 0
Others 0	
2.12 Has IQAC received any funding from UGC du	ring the year? Yes No
If yes, mention the amount	
2.13Seminars and Conferences (only quality related	
(i) No. of Seminars/Conferences/ Workshops/	Symposia organized by the IQAC
Total Nos. International 0	National 0 State 0 Institution Level 0
(ii) Themes	Nil

2.14 Significant Activities and contributions made by IQAC

The IQAC contributed valuable suggestion and active co-operation in making

- ✓ The College library & reading room more useful to the students.
- \checkmark The admission process more transparent and merit based.
- ✓ The students aware about opportunities & facilities available in the institution.

2.15 Plan of Action by IQAC/Outcome

The plan of action chalked out by the IQAC in the beginning of the year towards quality enhancement and the outcome achieved by the end of the year *

Plan of Action	Achievements
Admission To make the admission process easy, less time consuming and to offer subject combinations according to students' choice	 Hassle free admission. Merit based admission. Much flexible subject combination/ courses. Transparent admission.
Routine To prepare and implement weekly class routine appropriate for this institution and locality.	Provision of more effective classes.Maximum utilization of time & space.

* Attach the Academic Calendar of the year as Annexure.

2.16. Whether the AQAR was pl	aced in statutory b	body	Yes No \checkmark	
Management	Syndicate		Any other body	
Provide the details of	the action taken			

A committee chaired by the principal in its meeting went through the report. The report is adapted for timely submission and further resolved to include some necessary modifications.

Part - B

Criterion – I

<u>1. Curricular Aspects</u>

Level of the Programme	Number of existing Programmes	Number of programmes added during the year	Number of self-financing programmes	Number of value added / Career Oriented programmes
PhD	0	0	0	0
PG	0	0	0	0
UG	24	0	0	0
PG Diploma	0	0	0	0
Advanced Diploma	0	0	0	0
Diploma	0	0	0	0
Certificate	0	0	0	0
Others	0	0	0	0
Total	24	0	0	0
Interdisciplinary	0	0	0	0
Innovative	0	0	0	0

1.1 Details about Academic Programmes

1.2 (i) Flexibility of the Curriculum: CBCS/Core/Elective option / Open options (ii) Pattern of programmes:

	Pattern	Number of programmes
	Semester	0
	Trimester	0
	Annual	24
1.3 Feedback from stakeholders* (On all aspects)	Alumni Pare	nts \checkmark Employers \checkmark Students \checkmark
Mode of feedback :	Online Manua	al \checkmark Co-operating schools (for PEI)
+D1 11 11 0.1 0		

*Please provide an analysis of the feedback in the Annexure

1.4 Whether there is any revision/update of regulation or syllabi, if yes, mention their salient aspects.

No provision.

1.5 Any new Department/Centre introduced during the year. If yes, give details.

Nil

Criterion – II

2. Teaching, Learning and Evaluation

2.1 Total No. of permanent faculty

Total	Asst. Professors	Associate Professors	Professors	Others
124	124	00	00	0

2.2 No. of permanent faculty with Ph.D.

2.3 No. of Faculty Positions Recruited (R) and Vacant (V) during the year

Asst		Associa	ate	Profes	sors	Others	5	Total	
Prof	essors	Profess	ors						
R	V	R	V	R	V	R	V	R	V

2.4 No. of Guest and Visiting faculty and Temporary faculty

2.5 Faculty participation in conferences and symposia:

No. of Faculty	International level	National level	State level
Attended		03	0
Presented papers		03	0
Resource Persons		0	0

29

2.6 Innovative processes adopted by the institution in Teaching and Learning:

Group Discussion, Periodic Tests, Tutorials and Field Project works are adopted by the institution during the year.

2.7 Total No. of actual teaching days during this academic year2.8 Examination/ Evaluation Reforms initiated by the Institution (for example: Open Book Examination, Bar Coding, Double

Valuation, Photocopy, Online Multiple Choice Questions)

2.9	No. of faculty members involved in curriculum
Rest	ructuring/revision/syllabus development

as member of Board of Study/Faculty/Curriculum Development workshop


2.10 Average percentage of attendance of students

75%

0

180

No major reforms initiated by the institution





Title of the Programme	Total no. of students	Division				
Tiogramme	appeared	Distinction %	I %	II %	III %	Pass %
B.A.2016	No. Of Part 3 rd	-	57	27	-	84
	Students-1653					
B.Sc.2016	No. Of Part 3 rd	-	51	18	-	69
	Students- 336					
B.Com.2016	No. Of Part 3 rd	-	44	45	-	89
	Students- 248					

2.12 How does IQAC Contribute/Monitor/Evaluate the Teaching & Learning processes:

IQAC contributes towards the development of Computerisation through

- > Master plan of academic year
- > Teaching plan of each subject wise / teacher wise to complete the syllabi
- > Introduction of new class rooms and creation of separate task force.
- > IQAC monitors and evaluates these programmes through different committees.

2.13 Initiatives undertaken towards faculty development

Faculty / Staff Development Programmes	Number of faculty benefitted
Refresher courses	0
UGC – Faculty Improvement Programme	0
HRD programmes	0
Orientation programmes	02
Faculty exchange programme	0
Staff training conducted by the university	0
Staff training conducted by other institutions	0
Summer / Winter schools, Workshops, etc.	0
Others	0

2.14 Details of Administrative and Technical staff

Category	Number of Permanent Employees	Number of Vacant Positions	Number of permanent positions filled during the Year	Number of positions filled temporarily
Administrative Staff	20	0	0	0
Technical Staff	8	0	0	0

Criterion – III

3. Research, Consultancy and Extension

3.1 Initiatives of the IQAC in Sensitizing/Promoting Research Climate in the institution

IQAC promotes the faculties for taking Major and Minor Research Projects. A separate wing of research as research committee is set up to promote research in the institution under the initiative of IQAC.

3.2 Details regarding major projects

	Completed	Ongoing	Sanctioned	Submitted
Number	0	0	0	0
Outlay in Rs. Lakhs	0	0	0	0

3.3 Details regarding minor projects

	Completed	Ongoing	Sanctioned	Submitted
Number	0	0	0	0
Outlay in Rs. Lakhs	0	0	0	0

3.4 Details on research publications

	International	National	Others
Peer Review Journals	4	13	0
Non-Peer Review Journals	0	0	0
e-Journals	0	0	0
Conference proceedings	0	0	0

3.5 Details on Impact factor of publications:

Range 0

Average

0

h-index

0

Nos. in SCOPUS

S | 0

3.6 Research funds sanctioned and received from various funding agencies, industry and other organisations

Nature of the Project	Duration Year	Name of the funding Agency	Total grant sanctioned	Received
Major projects	0	0	0	0
Minor Projects	0	0	0	0
Interdisciplinary Projects	0	0	0	0
Industry sponsored	0	0	0	0
Projects sponsored by the University/ College	0	0	0	0
Students research projects (other than compulsory by the University)	0	0	0	0
Any other(Specify)	0	0	0	0
Total	0	0	0	0

Of the institute in the year

Total	International	National	State	University	Dist	College
0	0	0	0	0	0	0

3.18 No. of faculty from the Institution 0
and students registered under them 0
3.19 No. of Ph.D. awarded by faculty from the Institution 0
3.20 No. of Research scholars receiving the Fellowships (Newly enrolled + existing ones)
JRF 0 SRF Project Fellows Any other
3.21 No. of students Participated in NSS events:
University level 60 State level
National level 0 International level 0
3.22 No. of students participated in NCC events:
University level 0 State level 0
National level 0 International level 0
3.23 No. of Awards won in NSS:
University level 0 State level 0
National level International lev 0
3.24 No. of Awards won in NCC:
University level 0 State level 0
National level 0 International level 0
3.25 No. of Extension activities organized
University forum 0 College forum 2
NCC 0 NSS 2 Any other 0

3.26 Major Activities during the year in the sphere of extension activities and Institutional Social

responsibility

- NSS camps were organized to promote awareness regarding AIDS, Social literacy and women empowerment in the society.
- Department of sociology conducted a sample survey to the social status of schedule caste.

Criterion – IV Infrastructure and Learning Resources

4.1 Details of increase in infrastructure facilities:

Facilities	Existing	Newly created	Source of Fund	Total
Campus area (sq.m)	40460	0	0	40460
Class rooms	13	0	0	0
Laboratories	08	2	self	0
Seminar Halls	01	0	0	0
No. of important equipments purchased $(\geq 1-0 \text{ lakh})$ during the current year.	20	30	UGC	50
Value of the equipment purchased during the year (Rs. in Lakhs)	20	30	UGC	50
Others	0	0	0	0

4.2 Computerization of administration and library

Digitalization of Library & Administration is going on.

4.3 Library services:

	Existing		Newly	added	Total		
	No.	Value	No.	Value	No.	Value	
Text Books	13520	0	0	0	13520	0	
Reference Books	0	0	0	0	0	0	
e-Books	0	0	0	0	0	0	
Journals	0	0	0	0	0	0	
e-Journals	0	0	0	0	0	0	
Digital Database	0	0	0	0	0	0	
CD & Video	0	0	0	0	0	0	
Others (specify)	0	0	0	0	0	0	

4.4 Technology up gradation (overall)

	Total Computers	Computer Labs	Internet	Browsing Centres	Computer Centres	Office	Depart- ments	Others
Existing	22	12	4	1	1	2	2	0
Added	5	0	1	2	2	0	0	0
Total	27	12	5	3	3	2	2	0

4.5 Computer, Internet access, training to teachers and students and any other programme for technology upgradation (Networking, e-Governance etc.)

Internet access facility is available and separate training workshops are organized for training to teachers and students.

- 4.6 Amount spent on maintenance in lakhs :
 - i) ICT
 - ii) Campus Infrastructure and facilities
 - iii) Equipments
 - iv) Others

15
45.89
11.11
25

Total :

97	

Criterion – V 5. Student Support and Progression

5.1 Contribution of IQAC in enhancing awareness about Student Support Services

Usually teachers and Head of the departments keep posting SMS and calling students and it's guardians to participate in classroom activities and other co- & extra curricular activities.

At the behest of IQAC, student attendance in classroom has increased. They take part in social awareness programmes and give their active participation at different levels to augment overall progression in the campus.

Almost every week a inter- class debate/ group discussion organised.

5.2 Efforts made by the institution for tracking the progression

The institution organizes different meets to make learners and others aware of the steps taken so far.

5.3 (a) Total Number of students	UG	PG	Ph. D.	Others		
	7759	0	0	0		
(b) No. of students outside the stat	e	0				
						
(c) No. of international students		2				
No %		N	0 %			
Men 4185 54 Women	1	357	74 46			

Last Year-2015-16					This Year-2016-17						
General	SC	ST	OBC	Physically Challenged	Total	General	SC	ST	OBC	Physically Challenged	Total
5161	1250	0	2043		8454	4744	942	0	2073		7759

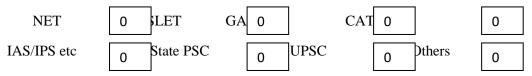
Demand ratio 1:1 Dropout % 1.5

5.4 Details of student support mechanism for coaching for competitive examinations (If any)

Page



5.5 No. of students qualified in these examinations



5.6 Details of student counselling and career guidance

During current year, this scheme is not going on but even then some group of teachers gives regular support in making career progression to interested students.

No. of students benefitted

5.7 Details of campus placement

	On campus					
Number of Organizations Visited	Number of Students Participated	Number of Students Placed	Number of Students Placed			
0	0	0	0			

5.8 Details of gender sensitization programmes

Under	the	ausp	oicious	of	'Wome	en (Cell'	set	up	at	the	behe	st of	f IQAC
progra	mme	s re	lating	to	gender	se	ensitiz	zatio	n ai	re	orga	nized	to	create
awareness among learners. The cell keeps strict vigil on problem like sex									ike sex					
discrim	inatio	on a	and pa	artic	ipation	of	girl	stu	dent	s iı	n al	l extr	a-cu	rricular
activiti	es.													

5.9 Students Activities

5.9.1 No. of students participated in Sports, Games and other events

	State/ University level	0	National level	0	International level	0
	No. of students participa	ated in cul	ltural events			
	State/ University level	0	National level	0	International level	0
5.9.2	No. of medals /awards w	von by stu	udents in Sports,	Games and	l other events	
Sports	: State/ University level	01	National level	0	International level	0

0

0

None.

5.10 Scholarships and Financial Support

	Number of students	Amount
Financial support from institution	10	50000
Financial support from government	95	475000
Financial support from other sources	0	0
Number of students who received International/ National recognitions	0	0

5.11 Student organised / initiatives

Fairs	: State/ University level	0	National level	0	International level	0
Exhibitio	n: State/ University level	0	National level	0	International levels	0
5.12 No	o. of social initiatives under	taken by	the students:-	04		

5.13 Major grievances of students (if any) redressed:

0

Criterion – VI

6. Governance, Leadership and Management

6.1 State the Vision and Mission of the institution

The vision and mission of the institution is to provide and promote education in this economically backward and educationally lagging area. It is to facilitate equal opportunity to women in the field of education so that they can compete with the march of time in the national perspective.

6.2 Does the Institution has a management Information System

Although, the institution does not have any management information system. It provides information to its stakeholders and learners through the college website and notices.

6.3 Quality improvement strategies adopted by the institution for each of the following:

6.3.1 Curriculum Development

The institution does have any role in curriculum development.

6.3.2 Teaching and Learning

The institution keeps strict vigil on the performance of faculty members in and outside the classroom. Regularity and punctuality are mandatory for both teachers and learners. Teachers provide notes, references and time to time tips to learners towards their preparation for examination.

6.3.3 Examination and Evaluation

Examinations are conducted as per the rules of the parent university. Besides, the institution conducts periodical tests to monitor student performance.

6.3.4 Research and Development

The institution promotes and encourages faculty members in research work. Teachers guide research scholars in different faculties

6.3.5 Library, ICT and physical infrastructure / instrumentation

The automation of library is going on. No ICT centre is set in this institution. Fencing of the Botanical garden as well as upper storey of the main building and enhancement of classrooms have been completed.

6.3.6 Human Resource Management

Despite the paucity of teachers and clerical staff, the institution manages skilfully the growing burden with the active and proper management of human resource available it.

6.3.7 Faculty and Staff recruitment

The institution does not have the power to recruit the faculty and staff. It has been done on govt. level.

6.3.8 Industry Interaction / Collaboration

The institution does not have any industry interaction policy.

6.3.9 Admission of Students

Admission Committee invites students for admission into different faculties on the basis of marks obtained by them. The institution adopts the reservation policy strictly.

6.4 Welfare schemes for

Teaching	P.F/G.I.
Non teaching	P.F/G.I.
Students	Free studentship &
	Poor Boy's Fund.

6.5 Total corpus fund generated



6.6 Whether annual financial audit has been done

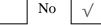


6.7 Whether Academic and Administrative Audit (AAA) has been done?

Audit Type	External		Internal	
	Yes/No	Agency	Yes/No	Authority
Academic	No	No	Yes	University
Administrative	No	No	Yes	Principal

6.8. Does the University/ Autonomous College declare results within 30 days?

For UG Programmes	
-------------------	--



For PG Programmes	
-------------------	--

Yes

Yes

19

6.9 What efforts are made by the University/ Autonomous College for Examination Reforms?

Efforts are made by the university for examination reforms. Institution does not play any role in examination reforms.

6.10 What efforts are made by the University to promote autonomy in the affiliated/constituent colleges?

No such efforts are made by the university.

6.11 Activities and support from the Alumni Association

College alumni association is kept in regular touch and with its support college has raised some urinals.

6.12 Activities and support from the Parent – Teacher Association

In periodically organized meets parents and teachers exchange their ideas and suggestions. Feedbacks are used to support the teaching-learning process.

6.13 Development programmes for support staff

No developmental programmes conducted by the institution for its support staff.

6.14 Initiatives taken by the institution to make the campus eco-friendly

Plantation of trees, management of gardens in the campus and the installation of solar lights as well as introduction of waste management devices have made the campus eco-friendly.

Criterion – VII

7. Innovations and Best Practices

7.1 Innovations introduced during this academic year which have created a positive impact on the functioning of the institution. Give details.

Digitalization of library, computerization of departments and internet access facility through wi-fi have been provided. These have positive effects on the functioning of the institution.

7.2 Provide the Action Taken Report (ATR) based on the plan of action decided upon at the beginning of the year

- Office Management Software
- Solar Energy System Installation.
- To Add New Sport Facilities.
- Digitization of Library
- Plantation of Campus

7.3 Give two Best Practices of the institution (please see the format in the NAAC Self-study Manuals)

- 1. The aim and practice of the institution has been to spread quality education among all section of society sans gender and class discrimination.
- 2. The institution has a co-education system up to under graduate level in this economically backward but politically very conscious region. The share of girl student is almost 50%. In spite of that we have never faced any disturbance as against the prevailing uneasystmosphere in other campuses.

*Provide the details in annexure (annexure need to be numbered as i, ii,iii)

7.4 Contribution to environmental awareness / protection

Installation of solar lights, plantation of trees, wastage management and provision of drainage system have contributed a lot towards environmental awareness.

7.5 Whether environmental audit was conducted?

les	\checkmark	No	
-----	--------------	----	--

7.6 Any other relevant information the institution wishes to add. (for example SWOT Analysis)

8.Plans of institution for next year

Following are the future plans for the next year-

- Improvement of Facility and Infrastructure.
- Promote and motivate for Research work.
- Promote Extra Curricular and Extension Activities.
- Promote Computer education among students and Staff.

Name:- DR ANIL KUMAR

Name :- Dr. DURGA PRASAD CHOUDHARY

22.12.18.

Signature of the Coordinator, IQAC

Signature of the Child States (ACC) Signature of the Children States (Samuel Samuel Sa

Page 22

Annexure I

Abbreviations:

CAS	-	Career Advanced Scheme
CAT	-	Common Admission Test
CBCS	-	Choice Based Credit System
CE	-	Centre for Excellence
COP	-	Career Oriented Programme
CPE	-	College with Potential for Excellence
DPE	-	Department with Potential for Excellence
GATE	-	Graduate Aptitude Test
NET	-	National Eligibility Test
PEI	-	Physical Education Institution
SAP	-	Special Assistance Programme
SF	-	Self Financing
SLET	-	State Level Eligibility Test
TEI	-	Teacher Education Institution
UPE	-	University with Potential Excellence
UPSC	-	Union Public Service Commission

Annexure

(Naac Certificate)

AND AC परिषद राष्ट्रीय मूल्याकन एव प्रत्यायन विश्वविद्यालय अनुदान आयोग का स्वायत्त संस्थान NATIONAL ASSESSMENT AND ACCREDITATION COUNCIL An Autonomous Institution of the University Grants Commission Certificate of Accreditation The Executive Committee of the National Assessment and Accreditation Council on the recommendation of the duly appointed Peer Jeam is pleased to declare the Kedar Sant Ramasharya College Sarairanjan, Samastipur, affiliated to Balit Narayan Mithila University, Bihar as Accredited with CGPA of 2.03 on four point scale at B grade valid up to April 30, 2020 Uppaeean Director Date: May 01, 2015





राष्ट्रीय मूल्यांकन एवं प्रत्यायन परिषद

NATIONAL ASSESSMENT AND ACCREDITATION COUNCIL An Autonomous Institution of the University Grants Commission

Quality Profile

Name of the Institution : Kedar Sant Ramasharya College Place : Sarairanjan, Samastipur, Bihar

	Criteria	Weightage (W _i)	Criterion-wise Weighted Grade Point (CrWGP _i)	Criterion-wise Grade Point Averages (CrWGP _i /W ₂)
I.	Curricular Aspects	100	220	2.20
	Teaching-Learning and Evaluation	350	810	2.31
	Research, Consultancy and Extension	150	230	1.53
	Infrastructure and Learning Resources	100	190	1.90
<i>V</i> .	Student Support and Progression	100	270	2.70
	Governance, Leadership & Management	100	180	1.80
	Innovations and Best Practices	100	130	1.30
	Total	$\sum_{i=1}^{7} w_i = 1000$	$\sum_{i=1}^{7} (Cr WGP_i) = 2030$	
	Institutional CGPA = $\frac{\sum_{i=1}^{7} (Cr WGi}{\sum_{i=1}^{7} (Cr WGi})$	100	$\dots = 2.03$	

1=1 GOOD Descriptor B Grade = Director Date : May 01, 2015 This certification is valid for a period of Five years with effect from May 01, 2013
 An institutional CGPA on four point scale in the range of 3.01 - 4.00 denotes A grad (Very Good), 2.01 - 3.00 denotes B grade (Good), 1.51 - 2.00 denotes C grade (Satisfa s rounded off to the nearest integer